EXCLUSIVE LISTING: 317 E 5th Street

Luxurious Renovated Mixed Use Building In the East Village



Property Information

Location

317 E 5th Street

Building Size

8,100 SF

Lot Size

2,425 SF (25ft x 97ft)

Units

18 Units (17 Apts & 1 Retail)

Layouts

9 Studios, 7 1BR, 1 2BR

Notes

Located in the East Village

6-Story Walkup

Renovations with condo style finishes

14 Free Market & 3 Stabilized Units

1,400 SF Occupied Retail Unit

All FM tenants have electric HVAC & pay own heating

Retail tenant only pays 65% of rent

Steps from Tompkins Square Park & restaurants

Steps away from the B, D, F, M, R, W, and 6 Trains

Financials		Current	Projected	
Residential	17	\$594,645	\$594,645	
Commercial (not paying full rent)	1	\$78,000	\$132,000	
Total Income		\$672,645	\$726,645	
Real Estate Taxes		\$54,310	\$54,310	
Utilities		\$20,300	\$20,300	
Insurance		\$10,709	\$10,709	
Maintenance		\$6,000	\$6,000	
Super		\$6,000	\$6,000	
Management		\$20,389	\$20,389	
Total Expenses		\$117,708	\$117,708	
Net Operating Income	e	\$554,937	\$608,937	



Asking Price: \$8,800,000


RENT ROLL


Unit	Status/Tenant	Bed/Bath/ SF	Lease Start	Lease End	Rent
1	FM	1/1.00	09/01/2024	08/30/2025	\$4,500.00
2	RS	2/1.00	12/01/2023	01/31/2025	\$3,926.36
2A	FM	0/1.00	05/31/2023	05/31/2025	\$3,050.00
2B	FM	0/1.00	06/01/2019	07/31/2024	\$3,000.00
2C	FM	0/1.00	10/17/2021	10/31/2024	\$3,000.00
2D	FM	0/1.00	05/15/2021	05/31/2025	\$2,750.00
3A	FM	0/1.00	08/31/2021	08/31/2024	\$3,000.00
3B	FM	0/1.00	07/01/2022	06/30/2024	\$3,000.00
3D	FM	0/1.00	08/01/2021	07/31/2025	\$3,100.00
4A	FM	0/1.00	11/07/2023	07/31/2025	\$3,050.00
4C	FM	0/1.00	02/01/2023	06/30/2025	\$3,000.00
5	RS	1/1.00	11/01/2019	10/31/2025	\$441.06
5A	FM	1/1.00	04/05/2022	05/31/2025	\$3,300.00
5B	FM	1/1.00	08/02/2023	07/31/2025	\$3,400.00
5C	FM	1/1.00	11/03/2021	10/31/2024	\$3,100.00
5D	FM	1/1.00	04/10/2024	03/31/2025	\$3,300.00
7	RS	1/1.00	04/16/2019	03/31/2025	\$636.30
Commercial	Chakra / Only paying 65% of rent (\$6,500)	1,400 SF	04/01/2019	03/31/2029	\$11,000.00
Monthly Total					\$60,553.72
Annual Total					\$726,644.64

IMAGES













IMAGES

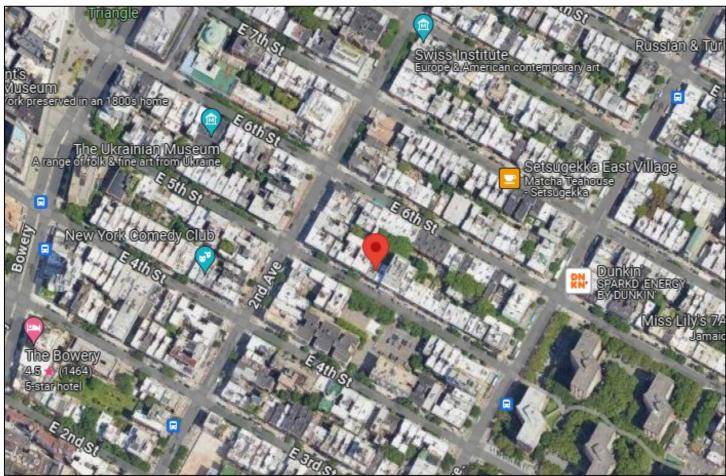




AREA MAPS







Although all information furnished regarding property for sale, rental or financing is from sources deemed reliable, no express representation is made nor is any implied as the accuracy thereof and is subject to error, omissions, change of price, rental or other conditions, prior sale, rental or financing or withdrawal without notice. No warranties or representations are made as in the condition of the property of any hazards contained therein nor are any implied